X-ray CMOS camera X-Point Super Zero

X-Point Super Zero is industrial purpose X-ray CMOS TV camera for inspection e.g. PCB, electronic parts and small samples. It is a best option for replacement of obsolete X-ray TV systems.



X-Point Super Zero-DD



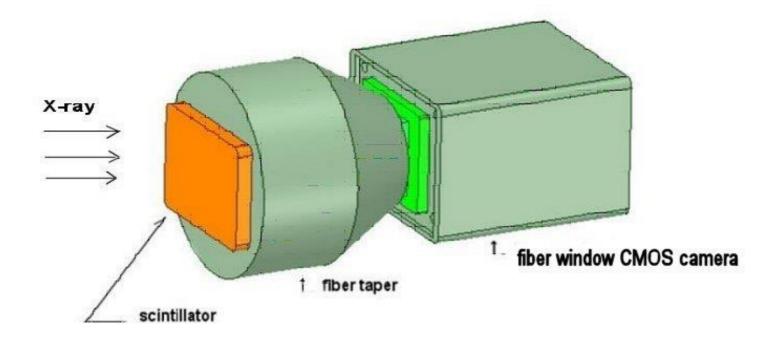
X-Point Super Zero-U3

Imagista corporation

l 1

Advantage One

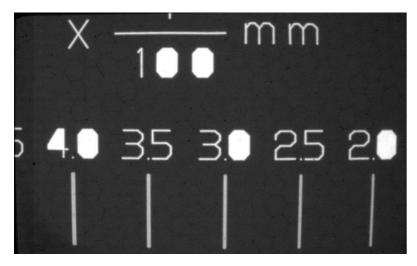
FOP (Fiber Optic Plate) and Taper Fiber are used for bright and distortion free image instead of optical lens.




Advantage Two

Higher resolution attained without geometric enlargement.

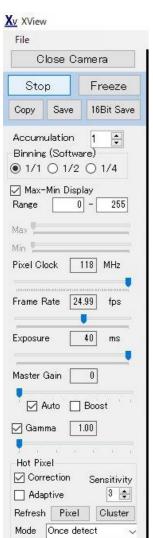
X-ray resolution chart × 1/100mm



Pick up center area →



Imagista corporation




UI526xSE-M

Advantage Three

GigE (Poe) and USB 3.0interface realize plug & play connection and easy operation.

Advantage Four

Viewer software is ready for appropriate X-ray image capturing.



Imagista corporation

General specification

Model name	X-Point SUPER ZERO-U3	X-Point SUPER ZERO-GE
interface	USB 3.0	GigE (Poe)
Frame rate	47 fps at full resolution	47 fps at full resolution
X-ray power range	10 KV – 100 KV	
Scintillator	CsI (TI) on Fiber Optic Plate	
Image sensor	CMOS image sensor with global shutter	
Number of effective pixels	1920 (H) × 1200 (V) Approx. 2.3M pixels	
F.O.V.	27mm (H) × 17mm (V)	
Dimension	80mm (H) × 90mm (V) × 90mm (D)	100 mm (H) × 75mm (V) × 90mm (D)

Imagista corporation

Model name	X-Point SUPER ZERO-DD	X-Point SUPER ZERO-ST
interface	GigE (Poe)	GigE Vision
Frame rate	47 fps at full resolution	47 fps at full resolution
X-ray power range	10 KV – 70 KV	
Scintillator	CsI (TI) on Fiber Optic Plate	
Image sensor	CMOS image sensor with global shutter	
Number of effective pixels	1920 (H) × 1200 (V) Approx. 2.3M pixels	
F.O.V.	25mm (H) × 16mm (V)	
Dimension	66mm(V)×66mm(H)×87mm(L)	66mm(V)×66mm(H)×78mm(L)
image		